

Pneumatic Push Plate

# **Applications**

Designed for use with Dudley Vantage and Miniflo concealed cisterns and Illusion A and V wall hung sanitary ware frames.

### Water Saving

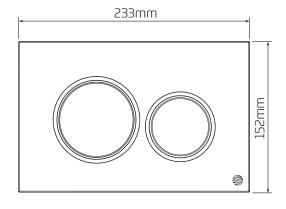
Dual flush operation for full and water saving reduced flush.

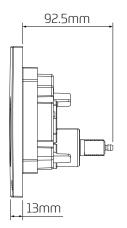
#### **Features**

- ~ Dual flush
- ~ Smooth pneumatic operation
- ~ Brushed Nickel finish
- ~ Can be positioned up to 250mm away from the cistern
- ~ Available in other colours please enquire.



## **Dimensional Data**





Operation	Pneumatic
Pneumatic Tube Length	750mm
Required Aperture	205mm x 116mm
Mounting Options	IPS Panelling, Furniture, Walls
Material	ABS
Code	372925





Pneumatic Push Plate

## **Applications**

Designed for use with Dudley Vantage and Miniflo concealed cisterns and Illusion A and V wall hung sanitary ware frames.

### Water Saving


Dual flush operation for full and water saving reduced flush.

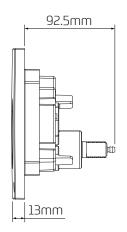
#### **Features**

- ~ Dual flush
- ~ Smooth pneumatic operation
- ~ Chrome plated finish
- ~ Can be positioned up to 250mm away from the cistern
- ~ Available in other colours please enquire.



## **Dimensional Data**





Operation	Pneumatic
Pneumatic Tube Length	750mm
Required Aperture	205mm x 116mm
Mounting Options	IPS Panelling, Furniture, Walls
Material	ABS
Code	372565





Pneumatic Push Plate

# **Applications**


Designed for use with Dudley Vantage and Miniflo concealed cisterns and Illusion A and V wall hung sanitary ware frames.

### Water Saving

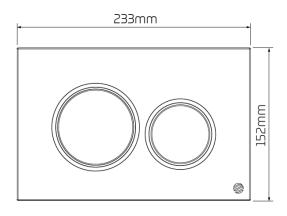
Dual flush operation for full and water saving reduced flush.

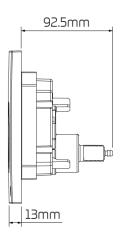
#### **Features**

- ~ Dual flush
- ~ Smooth pneumatic operation
- ~ White ABS finish
- ~ Can be positioned up to 250mm away from the cistern
- ~ Available in other colours please enquire.



## **Dimensional Data**





Operation	Pneumatic
Pneumatic Tube Length	750mm
Required Aperture	205mm x 116mm
Mounting Options	IPS Panelling, Furniture, Walls
Material	ABS
Code	372920





Pneumatic Push Plate

# **Applications**

Designed for use with Dudley Vantage and Miniflo concealed cisterns and Illusion A and V wall hung sanitary ware frames.

### Water Saving


Dual flush operation for full and water saving reduced flush.

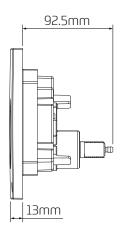
#### **Features**

- ~ Dual flush
- ~ Smooth pneumatic operation
- ~ Matt Black finish
- ~ Can be positioned up to 250mm away from the cistern
- ~ Available in other colours please enquire.



## **Dimensional Data**





Operation	Pneumatic
Pneumatic Tube Length	750mm
Required Aperture	205mm x 116mm
Mounting Options	IPS Panelling, Furniture, Walls
Material	ABS
Code	372918





Pneumatic Push Plate

# **Applications**


Designed for use with Dudley Vantage and Miniflo concealed cisterns and Illusion A and V wall hung sanitary ware frames.

### Water Saving


Dual flush operation for full and water saving reduced flush.

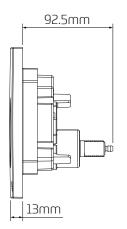
#### **Features**

- ~ Dual flush
- ~ Smooth pneumatic operation
- ~ Sodt Touch Grey finish
- ~ Can be positioned up to 250mm away from the cistern
- ~ Available in other colours please enquire.



## **Dimensional Data**





Operation	Pneumatic
Pneumatic Tube Length	750mm
Required Aperture	205mm x 116mm
Mounting Options	IPS Panelling, Furniture, Walls
Material	ABS
Code	373324





Pneumatic Push Plate

# **Applications**

Designed for use with Dudley Vantage and Miniflo concealed cisterns and Illusion A and V wall hung sanitary ware frames.

### Water Saving

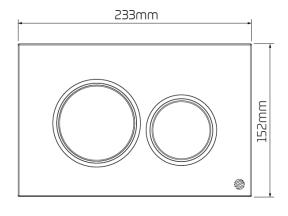
Dual flush operation for full and water saving reduced flush.

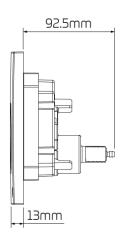
#### **Features**

- ~ Dual flush
- ~ Smooth pneumatic operation
- ~ Satin Brass finish
- ~ Can be positioned up to 250mm away from the cistern
- ~ Available in other colours please enquire.



# **Dimensional Data**





Operation	Pneumatic
Pneumatic Tube Length	750mm
Required Aperture	205mm x 116mm
Mounting Options	IPS Panelling, Furniture, Walls
Material	ABS
Code	375049

